



2022

THE COLLECTION

2022THE COLLECTION

- Largest ever sustainable & organic range
- Corporate, workwear & uniform solutions
- Fashion & retail-ready styles
- Promotional & merchandising options
- Sports & teamwear
- · Varsity, schoolwear, accessories & more...


We're happy to say that this year we have printed our brochures using FSC^{\otimes} certified paper.



Contents

Sweats

1 - 33



762M Russell Raglan Sweatshirt

50% polyester/50% combed ringspun cotton.* SpotShield™ stain resistant coating. Fade resistant. Ribbed collar, cuffs and hem. Taped neck. Twin needle stitching.

Weight: 295 gsm



| Size: XS S M L XL XXL 3XL** 4XL**
| Chest (to fit): 34/36 36/38 38/40 40/42 42/44 44/46 46/48 48/50



\$\$8 Fruit of the Loom Classic Raglan Sweatshirt

80% cotton/20% polyester.*
Cotton/Lycra® ribbed collar, cuffs and hem. Taped neck.
Twin needle stitching.
Cut out label.

Weight: White and Heather Grey 260 gsm, Cols 280 gsm

 Size:
 S
 M
 L
 XL

 Chest (to fit):
 35/37
 38/40
 41/43
 44/46

 Size:
 XXL
 3XL**▲
 4XL ▲

 Chest (to fit):
 47/49
 50/52
 53/55

*Heather navy, heather green, dark heather and heather red 60% cotton/40% polyester.

**Available in 3XL. Available in 3XL and 4XL.







AC001 AWDis Academy Raglan Sweatshirt

Ragian Jweatshift 80% ringspun cotton/20% polyester. Soft cotton faced fabric. Ribbed collar, cuffs and hem. Taped neck. Twin needle stitching. Name label at back neck.

Weight: 280 gsm

Size:	XS	S	М
Chest (to fit):	34	36	40
Size:	L	XL	XXL
Chest (to fit):	44	48	52









^{*}Light oxford 53% polyester/47% cotton. **Available in 3XL and 4XL.



Just Hoods

ELWDIB

9 NEW COLOURS







SS120 Fruit of the Loom Lightweight Raglan Sweatshirt 80% cotton/20% polyester.

Unbrushed fleece. Cotton/Lycra® ribbed collar, cuffs and hem. Twin needle stitching. Cut out label.

Weight: 240 gsm

Size: Chest (to fit): 35/37 38/40 41/43 44/46 47/49



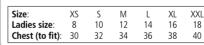


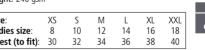


SS180 Fruit of the Loom Lady Fit Lightweight Raglan Sweatshirt

80% cotton/20% polyester. Unbrushed fleece. Ladies fit. Cotton/Lycra® ribbed collar, cuffs and hem. Shaped side seams. Twin needle stitching. Cut out label.

Weight: 240 gsm











RX301 Pro RTX

Pro Sweatshirt

55% polyester/45% cotton.
Drop shoulder style. Modern and comfortable fit.
Ribbed collar, cuffs and hem.
Taped neck.
Twin needle stitching.

Size:	S	М	L	XL	XXL	3XL	4XL	5XL	6XL*	7XL*
Chest (to fit):	36	40	44	48	52	56	60	62	64	66






































JH030 AWDis

Sweatshirt

80% ringspun cotton/20% polyester.* Soft cotton faced fabric. Brushed back fleece. Drop shoulder style. Fashion fit. Ribbed collar, cuffs and hem. Taped neck. Twin needle stitching. Tear out label.

Weight: 280 gsm















GD56 [18000] GILDAN Heavy Blend GD56B P619

GD56 Gildan Heavy Blend™ Sweatshirt 50% cotton/50% polyester.

Air jet yarn, softer feel and reduced pilling. Pre-shrunk. Drop shoulder style. Ribbed collar, cuffs and hem with spandex. Tubular knit. Twin needle stitching. Tear out label.

Weight: White 257 gsm, Cols 271 gsm

Size: Chest (to fit): 34/36 38/40 42/44 46/48 Size: XXL 3XL* 4XL* 5XL* Chest (to fit): 50/52 54/56 58/60 62/64











03814 SOL'S **Unisex Columbia Sweatshirt**

80% cotton/20% recycled polyester. Drop shoulder style. Brushed back fleece. 2x2 ribbed collar, cuffs and hem.

Taped neck. Unbranded size label at neckline.

Weight: 280 gsm



 Size:
 XS
 S
 M
 L
 XL
 XXL
 3XL
 4XL*
 5XL*

 Chest (to fit):
 35/36
 36/38
 38/40
 41/42
 43/44
 45/47
 47/49
 50/52
 53/55

13250 SOL'S

Unisex New Supreme Sweatshirt 50% ringspun cotton/50% polyester. Brushed back fleece. Drop shoulder style. Ribbed collar, cuffs and hem. Taped neck. Twin needle stitching.

Weight: 280 gsm





^{*}Available in 4XL and 5XL



262M Russell **Authentic Sweatshirt**

80% combed ringspun cotton/20% polyester. Drop shoulder style. Self fabric collar, cuffs and hem. Taped neck. Slimmer shoulders and arms. Deep cuffs and hem. Coverseaming throughout.

Weight: 280 gsm



^{*}Available in 4XL.

K302 Kustom Kit Klassic Sweatshirt

65% polyester/35% cotton. Drop shoulder style. Self fabric collar. Taped neck and shoulders. Double layer self fabric cuffs and hem. Twin needle stitched shoulders and armholes. Tear out label. Superwash® 60°C.

Weight: 280 gsm

Size: XXL 3XL 4XL Chest (to fit): 32/34 36/38 40 44 46/48 50/52 54/56 42











STANDARD WEIGHT SWEATSHIRTS 007




02990 SOL'S **Unisex Sully Sweatshirt**

80% ringspun cotton/20% polyester.* Cotton faced fabric. Brushed back fleece. Drop shoulder style. 2x2 ribbed collar, cuffs and hem.

V detail at front neck. Taped neck. Half moon back yoke. Unbranded size label at neckline.

Weight: 280 gsm





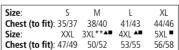
- *Charcoal marl, heather denim and heather oxblood 60% cotton/40% polyester. **Ash 79% cotton/20% polyester/1% viscose. *Grey marl 75% cotton/20% polyester/5% viscose.

SS9 Fruit of the Loom

Classic Drop Shoulder Sweatshirt

80% cotton/20% polyester.* Cotton/Lycra® ribbed collar, cuffs and hem. Shoulder to shoulder taping. Cut out label.

Weight: White and Heather Grey 260 gsm, Cols 280 gsm



*Heather navy, heather green, dark heather and heather red 60% cotton/40% polyester. **Available in 3XL.

Available in 3XL and 4XL. ■Available in 3XL, 4XL and 5XL.











01178 SOL'S

Unisex Supreme Sweatshirt

80% ringspun cotton/20% polyester. Brushed back fleece. Drop shoulder style. Ribbed collar, cuffs and hem with elastane. Taped neck.

Weight: 280 gsm

Size: Chest (to fit): 35/36 36/38 38/40 41/42 Size: ΧL XXL 3XL Chest (to fit): 43/44 45/47 47/49





BELLA+CANVAS CV3743 Bella+Canvas **Unisex Raw Seam Crew Neck Pullover**

52% airlume combed ringspun cotton/48% polyester. Brushed back fleece. Drop shoulder style. Retail fit. Ribbed collar, cuffs and hem. Oversized front pouch pocket. Raw seam finish throughout. Tear out label.

Weight: 230 gsm

Size: Chest (to fit): 31/34 34/37 38/41 Size XXI ΧI Chest (to fit): 42/45 46/49 50/53

















AC003 AWDis Academy V Neck Sweatshirt

80% ringspun cotton/20% polyester. Soft cotton faced fabric. Drop shoulder style. Ribbed neckline, cuffs and hem. Taped neck. Twin needle stitching. Name label at back neck.


Weight: 280 gsm

Size:	XS	S	M
Chest (to fit):	34	36	40
Size:	L	XL	XXL
Chest (to fit):	44	48	52





Sedex VEGAN



CV3945 Bella+Canvas **Unisex Drop Shoulder Sweatshirt**

52% airlume combed ringspun cotton/48% polyester.* Pre-shrunk. Retail fit. 1x1 ribbed collar, cuffs and hem. Taped neck. Twin needle stitching. Tear out label.

Weight: DTG 270 gsm, Cols 220 gsm

Size: XXL Chest (to fit): 31/34 34/37 38/41 42/45 46/49 50/53 *DTG colours 70% airlume combed ringspun cotton/30% polyester.





SF525 SF

Unisex Slim Fit Sweatshirt

60% cotton/40% polyester.* Brushed back fleece. Raglan sleeves. Ribbed collar, cuffs and hem. Side panels with eyelet detail. Tonal cover stitch. Tear out label.

Weight: 250 gsm

XXS XS S Μ XL Chest (to fit): 32/34 34/36 36/38 38/40 42 44/46 48

*Heather grey 75% cotton/20% polyester/5% viscose.










NX9002 NEXT LEVEL NEW

NX9002 Next Level **Unisex PCH Crew Neck Sweatshirt**

60% cotton/40% polyester. Brushed back fleece. Drop shoulder style. Ribbed collar, cuffs and hem. Taped neck. Locker patch. Tear out label





CV3901 Bella+Canvas **Unisex Sponge Fleece Sweatshirt**

Solid colours 52% airlume combed ringspun cotton/48% polyester. Tri-blends 50% airlume combed ringspun cotton/37.5% polyester/12.5% rayon. Heathers 60% airlume combed ringspun cotton/40% polyester. Soft feel fabric. Raglan sleeves. Retail fit. Ribbed cuffs and hem. Tear out label.


Weight: Solid and Heather colours 220 gsm, Tri-blends 280 gsm








SWEATSHIRT ALTERNATIVES 009



JH093 AWDis **Washed Sweatshirt**

55% ringspun cotton/45% polyester. Soft cotton faced fabric. Brushed back fleece. Washed effect. Drop shoulder style. Fashion fit. Ribbed collar, cuffs and hem. Taped neck. Twin needle stitching. Due to washing process each garment is unique.

Weight: 280 gsm



VEGAN



SF520 SF

Unisex Washed Tour Sweatshirt

100% cotton french terry.

Washed effect. Drop shoulder style. Stretch ribbed collar, cuffs and hem. Shoulder to shoulder taping. Forward shoulder seams. Twin needle stitching. Due to the washing process each garment is unique. Unbranded size label.

Weight: 250 gsm

Sedex?



XXL XL Chest (to fit): 32/34 34/36 36/38 38/40 48 42 44/46







JH130 **Just Hoods** ELWDB 1



Graduate Heavyweight Sweatshirt

70% ringspun cotton/30% polyester.* Soft cotton faced fabric. Brushed back fleece. Raglan sleeves 2x2 ribbed collar, cuffs and hem. Twin needle stitching. Tear out label.

Weight: 330 gsm

XL XXL 3XL XS S M L Chest (to fit): 34 36 40 44 48 52 56









GD52 Gildan **DryBlend® Sweatshirt**

So% cotton/50% DryBlend® polyester.
Air jet yarn, softer feel and reduced pilling.
Moisture wicking properties. Pre-shrunk.
Drop shoulder style. Ribbed trim with spandex at collar, cuffs and hem. Tubular knit. Twin needle stitching. Tear out label (some colours in transition).

Weight: White 297 gsm, Cols 305 gsm

Chest (to fit): 34/36 38/40 42/44 46/48 50/52

















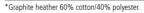
GH060 Gildan

Hammer Sweatshirt

80% combed ringspun cotton/20% polyester.*
Soft cotton faced fabric. Drop shoulder style. Classic fit.
1x1 ribbed collar, cuffs and hem with spandex.
Half moon locker patch. Twin needle stitching. Tear out label.

Weight: 305 gsm

Chest (to fit): 34/36 38/40 42/44 46/48 50/52 54/56























T5400

T5400 Tee Jays **Urban Raglan Sweatshirt**

100% ringspun combed cotton.* Enzyme washed. Unbrushed. Loose fashion fit. 2x2 ribbed collar, cuffs and hem with elastane. Contrast taped neck. Stitched V detail at front neck

Weight: 320 gsm

Size: XLXXL Chest (to fit): 36/38 38/40 41/42 43/44 45/47 47/49

013M Russell

Heavyweight Sweatshirt

80% ringspun combed cotton/20% polyester.
SpotShield" stain resistant coating. Drop shoulder style.
1x1 ribbed collar and cuffs with elastane. Taped neck. Locker patch. Double layer fabric shoulders for durability. Elasticated pen holder on sleeve. Ribbed bound open hem. Drop hem. Suitable for 60°C domestic wash.

Weight: 300 gsm

XXL Chest (to fit): 34/36 36/38 38/40 40/42 42/44 44/46 46/48 48/50



HEAVYWEIGHT SWEATSHIRTS 011





03194

03194 NEOBLU

Nelson French Terry Sweatshirt

85% combed cotton/15% polyester. Brushed back fleece. Raglan sleeves. 2x2 ribbed collar, cuffs and hem. Taped neck. Half moon back yoke. Unbranded size label.

Weight: 400 gsm

Size: XL XXL4XL Chest (to fit): 36/38 38/40 41/42 43/44 45/47 47/49 50/52



KB442 Kariban

Crew Neck Sweatshirt

80% combed cotton/20% polyester.
Drop shoulder style. Ribbed collar, cuffs and hem. Contrast grey taped neck. Stitched V detail at neck.

Weight: 360 gsm

XL XXL Chest (to fit): 32/34 34/36 40 42 44/46 38





KB442





^{*}Heather grey 97% cotton/3% viscose.



Just Hoods

ELLIPS















SK513





SK513 SF

Ladies Slounge Sweatshirt Black 100% cotton. Heather grey 85% cotton/15% viscose. French terry. Raglan sleeves. Relaxed fit. Wide neckline.
Ribbed collar, cuffs and hem with twin needle stitching. Tear out label.

Weight: 250 gsm

Size: Ladies size: 10 12 14 16 Chest (to fit): 32/34 34/36 36/38 38/40

Ladies Oversized Sweatshirt

91% cotton/9% polyester.*
Ultra-soft, french terry fabric. Loose, relaxed fit. Wide neck.
Twill taped neck. Side seams. Twin needle sleeves. Raw edge hem.

Weight: 270 gsm

KB471 Kariban

Ladies size: 10/12 12/14

*Light grey 87% cotton/9% polyester/4% viscose.





















LADIES SWEATSHIRTS 013

JH030F



03104 SOL'S

Ladies Sully Sweatshirt

80% ringspun cotton/20% polyester.* Cotton faced fabric. Brushed back fleece. Drop shoulder style. 2x2 ribbed collar, cuffs and hem. V detail at front neck. Taped neck. Half moon back yoke. Unbranded size label at neckline.



Weight: 280 gsm

Size: 8/10 10/12 12/14 14/16 16/18



^{**}Ash 79% cotton/20% polyester/1% viscose. *Grey marl 75% cotton/20% polyester/5% viscose.



JH030F AWDis **Ladies Sweatshirt**

80% ringspun cotton/20% polyester.* Soft cotton faced fabric. Brushed back fleece. Drop shoulder style. Ladies classic fit. Ribbed collar, cuffs and hem. Taped neck. Twin needle stitching. Tear out label.



Size: X٢ XXL XL 8 10 12 14 16 18

*Heather grey 75% ringspun cotton/25% polyester.









BL7501 Bella+Canvas

Ladies Tri-Blend Sponge Fleece Wide **Neck Sweatshirt**

50% polyester/37.5% ringspun combed cotton/12.5% rayon.* Off the shoulder style with wide neck. Wide ribbed hem and cuffs. Tear out label


Weight: 280 gsm

Size: XLLadies size: 6/8 10/12 14/16 18/20 Chest (to fit): 30/32 32/34 34/36 36/38





No Label





03195 NEOBLU

Ladies Nelson French Terry Sweatshirt

85% combed cotton/15% polyester.
Brushed back fleece. Raglan sleeves. 2x2 ribbed collar, cuffs and hem. Taped neck. Half moon back yoke. Unbranded size label.

Weight: 400 gsm

Size: Μ XL XXL 8/10 10/12 12/14 14/16 16/18 18/20 Ladies size:









Deep Black

Dusty Rose



JH037 AWDis

Ladies Cropped 1/4 Zip Sweatshirt 80% ringspun cotton/20% polyester. Soft cotton faced fabric. Brushed back fleece. Funnel neck with 1/4 zip. Cropped length. Ribbed cuffs. Elasticated hem. Tear out label.

Weight: 280 gsm

Ladies size : 6 8 10 12 14 16







TL533 Tombo

Ladies Cropped Sweatshirt

100% polyester.
Brushed back fleece. Cropped boxy fit. Self fabric collar, cuffs and hem.
Raglan sleeves with rubber tape insert on front left seam.
Tear out label.

TL533

Weight: 250 gsm

Size:	XS	S	М	L	XL	XXL
Ladies size:	8	10	12	14	16	18
Chest (to fit):	30/32	32/34	34/36	36/38	38/40	40/42







SK515 SM515

SK515 SF

Ladies Cropped Slounge Sweatshirt

Black 80% cotton/20% polyester. Heather grey 70% cotton/30% polyester. Brushed back fleece. Drop shoulder style. Oversized fit. 2x2 ribbed collar and cuffs. Taped neck. Cropped length. Raw edge hem. Tear out label.

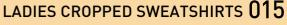
Weight: 280 gsm

Size:	XS	S	М	L	XL
Ladies size:	8	10	12	14	16
Chest (to fit):	30/32	32/34	34/36	36/38	38/40











JH035 AWDis **Ladies Cropped Sweatshirt**

80% ringspun cotton/20% polyester.* Soft cotton faced fabric. Brushed back fleece. Drop shoulder style. Relaxed fit. Ribbed collar and cuffs. Cropped length. Raw edge hem with cover stitching. Twin needle stitching. Tear out label.

Weight: 280 gsm

Size:	XXS	XS	S	М	L	XL
Ladies size:	6	8	10	12	14	16

*Heather grev 75% cotton/25% polyester.





BL7505 Bella+Canvas **Ladies Raglan Cropped** Pullover Sweatshirt

52% airlume combed ringspun cotton/48% polyester. Brushed back fleece. Raglan sleeves. Self fabric bound collar. Cropped length. Ribbed cuffs and hem. Tear out label.

Weight: 230 gsm

Size: XLXXL 6/8 10/12 14/16 18/20 22/24 Chest (to fit): 30/32 32/34 34/36 36/38 38/40



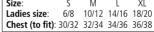




BL7503 Bella+Canvas **Ladies Cropped Sweatshirt**

52% airlume combed ringspun cotton/48% polyester. Brushed back fleece. Drop shoulder style. Ribbed collar and cuffs. Unfinished raw hem. Tear out label.

Weight: 220 gsm













JH038 Just Hoods ELWPB

JH038 AWDis

Colour Block Sweatshirt

Heather grey 75% ringspun cotton/25% polyester.

Deep black and new french navy 80% ringspun cotton/20% polyester.

Soft cotton faced fabric. Brushed back fleece. Drop shoulder style. Stylish fit.

Ribbed collar, cuffs and hem. Taped neck. Contrast lower body and sleeve panels. Twin needle stitching. Tear out label.

Weight: 280 gsm

FR840 Front Row

Size:	XS	S	М	L	XL	XXL
Chest (to fit):	34	36	40	44	48	52

70% cotton/30% polyester.
Brushed back fleece. Drop shoulder style. 1x1 elastane ribbed collar, cuffs and hem. Herringbone taped neck.
Contrast stripe detail on cuffs and hem. Tag free.







SF523 SF

Unisex Contrast Raglan Sweatshirt

60% cotton/40% polyester. Brushed back fleece. Unisex oversized fit. 1x1 deep ribbed collar, cuffs and hem. Taped neck. Raglan sleeves with contrast polyester stripe - suitable for sublimation printing. Tear out label.

Weight: 250 gsm











Unisex Striped Cuff Sweatshirt









CONTRAST SWEATSHIRTS 017

JH033 AWDis **Baseball Sweatshirt**

80% ringspun cotton/20% polyester.* Soft cotton faced fabric. Brushed back fleece. Retro fashion fit. Contrast raglan sleeves. Ribbed collar, cuffs and hem. Twin needle stitching. Tear out label.

Weight: 280 gsm

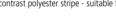
Size:	S	M	L	XL	XXL
Chest (to fit):	36	40	44	48	52

*Charcoal 52% cotton/48% polyester. **Heather grey 75% cotton/25% polyester.















JH046 **Just Hoods** ELWD13

JH046 AWDis **Sophomore Zip Neck Sweatshirt**

80% ringspun cotton/20% polyester.* Soft cotton faced fabric. Brushed back fleece. Zip neck with metal YKK zip. Ribbed cuffs and hem. Tear out label.



Size:	S	M	L	XL	XXL				
Chest (to fit):	36	40	44	48	52				
*Charcoal E30/ cotton/400/ polyactor									

^{**}Heather grey 75% cotton/25% polyester.













SS17 Fruit of the Loom **Classic Zip Neck Sweatshirt**

80% cotton/20% polyester. Raglan sleeves. Covered zip. Taped neck. Cotton/Lycra® ribbed cuffs and hem. Twin needle stitching. Cut out label.









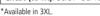






Weight: White and Heather Grey 260 gsm, Cols 280 gsm

Size: М XXL Chest (to fit): 35/37 38/40 41/43 44/46 47/49 50/52



SSE17 Fruit of the Loom

Premium Zip Neck Sweatshirt 70% cotton/30% polyester. Raglan style. Taped neck. Covered zip. Cotton/elastane ribbed cuffs and hem. Twin needle stitching.

Weight: White and Heather Grey 260 gsm, Cols 280 gsm

Chest (to fit): 35/37 38/40 41/43 44/46 47/49























T5438

270M

Authentic Zip Neck Sweatshirt 80% combed ringspun cotton/20% polyester. Cotton faced fabric. Brushed back fleece. Drop shoulder style with forward facing seams. Self fabric cadet collar. Covered YKK zip. Herringbone taped neck. Self fabric cuffs and hem. Coverseamed around armholes, cuffs and hem.

Weight: 280 gsm

270M Russell

Size: XXL Chest (to fit): 34/36 36/38 38/40 40/42 42/44 44/46 46/48 48/50









K335 Kustom Kit 1/4 Zip Sweatshirt 80% cotton/20% polyester. Drop shoulder style. Double layer cadet collar. Covered zip neck. Taped neck and shoulders. Ribbed cuffs and hem. Tear out label.

Weight: 280 gsm

Size: XL XXL Chest (to fit): 32/34 36/38 44 46/48 40 42

Sedex

Tear Out



ZIP NECK SWEATSHIRTS 019

Drop tail with self fabric trim. 60°C domestic wash. Weight: 300 gsm

Size: XXL 3XL Chest (to fit): 34/36 36/38 38/40 40/42 42/44 44/46 46/48 48/50











laid back sweats

Our collection of luxury college sweats are cool and casual with a sporty feel. Crafted from long-fibre 310-320 gsm cotton, the sweatshirts have a lightweight feel and an extremely smooth and soft surface. Ideal for a casual vibe and all-day comfort.





02088 **NEW** COLOURS

02088 SOL'S

Stan Contrast Zip Neck Sweatshirt

50% cotton/50% polyester. Brushed back fleece. Drop shoulder style. Contrast inner placket. Ribbed cuffs and hem. Unbranded size label at neckline.

Weight: 260 gsm

Size: XL XXL Chest (to fit): 36/38 38/40 41/42 43/44 45/47 47/49







FR006 Front Row **Panelled Zip Neck Top**

100% ringspun cotton.


Heavyweight jersey. Self fabric funnel neck. Herringbone taped neck and side vents. Topstitching around neck, armholes and panels. Metal zip and puller. Contrast stripe panel across chest and sleeves. Elastane reinforced ribbed cuffs. Side vents. Drop tail. Twin needle stitching. Tag free.

Weight: 300 gsm

XXL Chest (to fit): 34/36 36/38 38/40 42 44/46 48







CONTRAST ZIP 021 **NECK SWEATSHIRTS**

FRONT ROW & CO

FR40 Front Row **Collection Super Soft Zip Neck Sweatshirt**

80% cotton/20% polyester brushed back fleece. Heavily brushed for a luxurious feel.

Drop shoulder style. Contrast canvas inside collar, tipped on outside of neck, around cuffs and on inside of hem. Flat tape detail inside back neck. Twin needle hexagonal locker patch. Edge stitch detail around armholes. Silver coloured zip. Contrast external flat taped side vents. Contrast flat tape detail on left side seam. Stepped hem. Small branded hem loop label.

Weight: 280 gsm

Size: Chest (to fit): 36/38 38/40 Size XXI ΧI Chest (to fit): 44/46





FINDEN HALES

LV338 Finden & Hales **Zip Neck Sweatshirt**

80% cotton/20% polyester. Drop shoulder style. Contrast inner collar and collar trim. Concealed zip. Contrast side panels. Contrast piping underarm on sleeves. Ribbed cuffs and hem.

Weight: 300 gsm

Size Chest (to fit): 36/38 38/40 42 Chest (to fit): 44/46





Sedex?

KARIBAN

KB206 Kariban

Trucker Zip Neck Sweatshirt 80% cotton/20% polyester piqué knit.

Drop shoulder style. Metal zip. Contrast inner collar. Locker patch. Ribbed cuffs and hem.

Weight: 300 gsm

Size: Chest (to fit): 38 40 Size: XXL Chest (to fit): 44/46











LV338





JH047 AWDis

Fresher Full Zip Sweatshirt

80% ringspun cotton/20% polyester.* Soft cotton faced fabric. Brushed back fleece. Drop shoulder style. Full length covered metal YKK zip. Two front pockets. Ribbed cuffs and hem. Tear out label.

Weight: 280 gsm

Size: S	IVI	L	XL	XXL
Chest (to fit): 36	40	44	48	52

^{*}Charcoal 52% cotton/48% polyester.

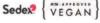













267M Russell **Authentic Sweat Jacket**

80% ringspun combed cotton/20% polyester. Drop shoulder style. Cadet collar. Covered antique silver zip. Self colour herringbone taped neck. Forward shoulder seams. Two front pockets. Ribbed cuffs and hem.

Weight: 280 gsm



*Available in 4XL.

K334 Kustom Kit

Sweat Jacket

Sweat Sackers

80% cotton/20% polyester.

Drop shoulder style. Self colour cadet collar.

Taped neck and shoulders. Full length reverse tape zip.

Two front pockets. Ribbed cuffs and hem. Tear out label.

Weight: 280 gsm

Size: XXL Chest (to fit): 32/34 36/38 44 46/48







SS127 Fruit of the Loom **Lightweight Sweat Jacket**

80% cotton/20% polyester. Unbrushed. Raglan sleeves. Full length covered zip. Two front pockets. Cotton/Lycra® ribbed cuffs and hem. Twin needle stitching.

Cut out label. Weight: 240 gsm

Chest (to fit): 35/37 38/40 41/43 44/46 47/49

























^{**}Heather grey 75% cotton/25% polyester.

SS92 [622300] FRUIT#LOOM. SS79 P245

TEE Jays

T5440 Tee Jays

Full Zip Sweat Jacket 70% ringspun cotton/30% polyester.

Brushed back fleece. Double dyed. Ribbed collar, cuffs and hem with elastane. Full length zip.

Two front zip pockets. Twin needle stitching.

Weight: 310 gsm

Size: Chest (to fit): 35/36 36/38 38/40 Size ΧI XXI Chest (to fit): 41/42 43/44 45/47 3XL 4XL* 5XL* Chest (to fit): 47/49 50/52 53/55

47200 SOL'S

Brushed back fleece. Raglan sleeves. Full length zip.

Taped neck.

Two front pockets. Flatlock stitching detail.

Weight: 280 gsm

Sundae Sweat Jacket

50% ringspun cotton/50% polyester.

2x2 ribbed collar, cuffs and hem.









SS92 Fruit of the Loom **Classic Sweat Jacket**

\$\$79 Fruit of the Loom

Premium Lady Fit Sweat Jacket 70% cotton/30% polyester. Raglan sleeves. Ladies fit. Full length covered metal zip.

80% cotton/20% polyester. Raglan sleeves. Full length covered metal zip. Taped neck. Two front pockets. Cotton/Lycra® ribbed cuffs and hem. Twin needle stitching. Cut out label.

Weight: White and Heather Grey 260 gsm, Cols 280 gsm

Size: М XL XXL Chest (to fit): 35/37 38/40 41/43 44/46 47/49 50/52

*Available in 3XL.























Size: Chest (to fit): 36/38 38/40 41/42 Chest (to fit): 43/44 45/47









47400


Taped neck. Front pouch pockets. Cotton/elastane ribbed cuffs and hem. Cut out label. Weight: White and Heather Grey 260 gsm, Cols 280 gsm

Size:	XS	S	М	L	XL	XXL
Ladies size:	8	10	12	14	16	18
Chast (to fit)	30	3.7	3/1	36	38	40









47400 SOL'S **Ladies Soda Sweat Jacket**

50% ringspun cotton/50% polyester. Brushed back fleece. Raglan sleeves. Ladies fit. Full length zip. 2x2 ribbed collar, cuffs and hem. Taped neck. Two front pockets. Flatlock stitching detail. This item runs small in comparison to

some other brands. Please check sizing before decoration.

Weight: 280 gsm

Size: Ladies size: 8/10 10/12 12/14 Size: XLXXL Ladies size: 14/16 16/18











FRUIT#LOOM.



^{*}Available in 4XL and 5XL



JH043 AWDis

Varsity Jacket

70% ringspun cotton/30% polyester.* Soft cotton faced fabric. Brushed back fleece. Knitted collar, cuffs and hem with stripe detail. Taped neck with hanging loop. Contrast sleeves. Contrast stud closure. Two welt pockets. Tear out label.

Weight: 330 gsm

Size:	XS	S	M	L
Chest (to fit):	32	34	38	42
Size:	XL	XXL	3XL▲	
Chest (to fit):	46	50	54	

- *Charcoal 52% cotton/48% polyester.
- **Heather grey 65% cotton/35% polyester. ▲Available in 3XL.













Unisex PCH Bomber Jacket 60% cotton/40% polyester. Brushed back fleece.

Raglan sleeves. Solid black ribbed collar, cuffs and hem. Locker patch. Full length antique brass YKK zip. Two front pockets. Tear out label.

Weight: 250 gsm


Size Chest (to fit): 33/35 35/38 38/41 Size: Chest (to fit): 43/44 45/48 Size XXL Chest (to fit): 48/52 53.5/56











JH041 AWDis College Jacket

80% ringspun cotton/20% polyester.*
Soft cotton faced fabric. Brushed back fleece. Knitted collar, cuffs and hem with stripe detail. Taped neck with hanging loop. Stud closure with white coloured studs. Two welt pockets. Tear out label.





AL AL



46

VEGAN Sedex?

32 *Heather grey 75% cotton/25% polyester.

34 38

SF511 SF

Weight: 280 gsm

Chest (to fit):

Size:

Unisex Bomber Sweat Jacket

70% cotton/30% polyester.

Brushed back fleece. Ribbed collar, cuffs and hem. Full length metal YKK zip. Taped neck. Two front pockets. Tear out label.













03170

NEW

03169

NEO BLU

KB6132 KARIBAN KB6133 P247

KB6132 Kariban **Knitted Blazer**

Night navy heather 80% polyester/18% cotton/2% elastane. Night navy heather 80% polyester/18% cotton/2% elastane. Light grey heather 74% polyester/24% viscose/2% elastane. Interlock knit. Poly/cotton lined body, taffeta lined sleeves. Two button single breasted. Buttonhole on lapel. Left chest pocket. Two inner button pockets and one media pocket. Two front pockets with flaps. Double vented back. Four button cuffs with contrast stitched buttonhole. Zip access at left chest for decoration.

Weight: 250 gsm

KB6133 Kariban

Ladies Knitted Blazer

Chest (to fit):	38	40	42	44	46	48	50
European size:	48	50	52	54	56	58	60

03169 NEOBLU Marcel Piqué Blazer

67% polyester/33% cotton. Polyester taffeta lining. Tailored collar. Two button closure. Left chest welt pocket. Two front pockets with flaps. Four button cuffs. Centre back vent. Unbranded size label.

Weight: 210 gsm

Chest (to fit):	36	38	40	42	44	46	48	50	52
European size:	46	48	50	52	54	56	58	60	62



P247

Night navy heather 80% polyester/18% cotton/2% elastane.

Light grey heather 74% polyester/24% viscose/2% elastane.

Interlock knit. Poly/cotton lined body, taffeta lined sleeves. Single button closure.

Inner button pocket. Two front welt pockets. Centre back vent. Three button cuffs with contrast stitched buttonhole. Zip access at left chest for decoration.

Weight: 250 gsm

Ladies size:	8	10	12	14	16	18	20
European size:	34	36	38	40	42	44	46





Ladies Marcel Piqué Blazer

67% polyester/33% cotton.
Polyester taffeta lining. Tailored collar. Two button closure.
Two front pockets with flaps. Two button cuffs. Unbranded size label.

Weight: 210 gsm

Chest (to fit): 26 28 32 36 42 44 36 38 40 46 European size:















SSE15 Fruit of the Loom **Premium Jog Pants**

70% cotton/30% polyester. Elasticated waistband with inner drawcord. Two side pockets. Elasticated leg ends. Cut out label.

Weight: Heather Grey 260 gsm, Cols 280 gsm

Size:	S	M	L
Waist (to fit):	32	34	36
Leg length:	31	31.5	32
Size:	XL	XXL	
Waist (to fit):	38	40	
Leg length:	32.5	32.5	









SS13 Fruit of the Loom **Classic Open Hem Jog Pants**

80% cotton/20% polyester. Elasticated waistband with inner drawcord. Deep pockets. Open leg ends. Cut out label.

Weight: Heather Grey 260 gsm, Cols 280 gsm

	-		
Size:	S	М	L
Waist (to fit):	32	34	36
Leg length:	31	31.5	32
Size:	XL	XXL	3XL**
Waist (to fit):	38	40	42
Leg length:	32.5	32.5	33

*Dark heather 60% cotton/40% polyester.













SS125 Fruit of the Loom **Lightweight Jog Pants**

80% cotton/20% polyester. Elasticated waistband with inner drawcord. Two side pockets. Open leg ends. Cut out label.

Weight: 240 gsm

Size:	S	М	L
Waist (to fit):	32	34	36
Leg length:	31	31.5	32
Size:	XL	XXL	
Waist (to fit):	38	40	
Leg length:	32.5	32.5	












JH072 AWDis **College Cuffed Jog Pants**

80% ringspun cotton/20% polyester.*
Soft cotton faced fabric. Brushed back fleece.
Elasticated waistband with inner drawcord.
Two side pockets. Cuffed leg opening. Tear out label.

Weight: 280 gsm

Jog Pants



*Charcoal 52% cotton/48% polyester.

**Heather grey 75% cotton/25% polyester.

SS15 Fruit of the Loom **Classic Elasticated Hem**



Sedex?

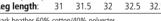






Weight: White and Heather Grey 260 gsm, Cols 280 gsm

Size:	S	M	L	XL	XXL	3XL**
Waist (to fit):	32	34	36	38	40	42
Leg length:	31	31.5	32	32.5	32.5	33





JH074



268M Russell **Authentic Jog Pants**

80% ringspun combed cotton/20% polyester. Ribbed waistband with self colour chunky drawcord. Two side zip pockets. Rear patch pocket. Ribbed cuffed leg ends.

Weight: 280 gsm

Size:	S	M	L	XL	XXL
Waist (to fit):	30	32	34	36	38



JH074 AWDis **Tapered Track Pants**

80% ringspun cotton/20% polyester.*
Soft cotton faced fabric. Brushed back fleece. Modern tapered slim fit. Elasticated waistband with drawcord. Two side pockets. Ribbed cuffed leg ends. Tear out label.

Weight: 280 gsm

Size:	S	М	L	XL	XXL
Waist (to fit):	30	32	34	36	38
*Green camo 70%	cotton	/30% pc	olyester.		,

**Charcoal 52% cotton/48% polyester. ▲Heather grey 75% cotton/25% polyester.







K933 Kustom Kit

Slim Fit Sweat Pants

65% polyester/35% cotton. Ribbed elasticated waistband with self colour drawcord. Two jersey lined side pockets. Rear patch pocket. Ribbed cuffed leg ends. Tear out label.

Weight: 250 gsm

Size:	XS	S	M	L	XL	XXL
Waist (to fit):	26/28	29/31	32/34	35/36	37/38	39/40



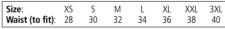


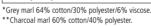




Jake Slim Fit Jog Pants 50% cotton/50% polyester.* Ribbed waistband with self colour drawcord. Two side pockets. Right rear patch pocket. Ribbed cuffed leg ends. Tear out label. Weight: 240 gsm

02084 SOL'S





















SF423



TL720 Tombo **Unisex Athleisure Joggers**

60% cotton/40% polyester. Slim fit. Elasticated self fabric waistband with drawcord. Two side seam pockets. Ribbed cuffed leg ends. Tear out label.

Weight: 250 gsm

Size:	XS	S	М
Waist (to fit):	30	32	34
Size:	L	XL	XXL
Waist (to fit):	36	38	40



Tear Out





Unisex Contrast Joggers

60% cotton/40% polyester.
Brushed back fleece. Elasticated
waistband with flat lace drawcord.
Contrast polyester stripe - suitable for
sublimation printing. Two side pockets.
Right rear patch pocket. Ribbed cuffed
leg ends. Tear out label.

Weight: 250 gsm

Size:	XXS	XS	S	М
Waist (to fit):	28	30	32	34
Size:	L	XL	XXL	
Waist (to fit):	36	38	40	



Sedex?

Tear Out

VEGAN



FR640 Front Row Unisex Striped Cuff Joggers

70% cotton/30% polyester.
Brushed back fleece. Slim fit. Waistband with drawcord and stitched eyelets. Two side pockets with jersey lining. Rear pocket. 1x1 elasticated ribbed cuffed leg ends with contrast stripe detail. Tonal topstitching. Tag free.

Weight: 280 gsm

Size: Waist (to fit):	XS 30	S 32	M 34
Size:	L	XL	XXL
Waist (to fit):	36	38	40
Leg length:	32		



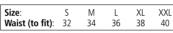




SF425 SF Men Slim Cuffed Jog Pants

60% cotton/40% polyester.*
Brushed back fleece. Ribbed elasticated waistband with flat lace drawcord. Two curved side pockets. Right rear patch pocket.
Ribbed cuffed leg ends. Tear out label.

Weight: 250 gsm



*Heather grey 75% cotton/20% polyester/5% viscose.





VEGAN

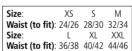
CV3727 Bella+Canvas Unisex Jogger Sweatpants

52% airlume combed ringspun cotton/48% polyester. Brushed back fleece.

Elasticated waistband with white drawcord.
Two side pockets.

Ribbed cuffed leg ends. Tear out label.

Weight: 220 gsm













SK425 SF425 P627 SM425

LADIES JOG PANTS & LEGGINGS 029

02085 SOL'S

Ladies Jake Slim Fit Jog Pants

50% cotton/50% polyester.* Ribbed waistband with self colour drawcord. Right rear patch pocket. Ribbed cuffed leg ends. Tear out label.

Weight: 240 gsm

Size: Ladies size:	XS 6/8	S 8/10	M 10/12
Size:	6/8 L	XL	XXL
Ladies size:	12/14	14/16	16/18

*Grey marl 64% cotton/30% polyester/6% viscose. **Charcoal marl 60% cotton/40% nolvester





SM64 P641

SK425 SF

Ladies Cuffed Jog Pants

60% cotton/40% polyester. Brushed back fleece. Slim fit. Ribbed elasticated waistband with flat lace self colour drawcord. Two curved side pockets. Ribbed cuffed leg ends. Tear out label.

Weight: 250 gsm

JH077 AWDis

Size:	XS	S	М	L	XL
Ladies size:	8	10	12	14	16
Waist (to fit):	26	28	30	32	34

^{*}Heather grey 75% cotton/20% polyester/5% viscose.

96% ringspun cotton/4% elastane.* Soft cotton faced fabric. Modern tapered slim fit. Elasticated waistband with self colour drawcord. Two front YKK zip pockets. Open leg ends. Tear out label.

Ladies Tapered Track Pants





Sedex? VEGAN



SK64 SF

Ladies Leggings

96% cotton/4% elastane single jersey. Shaped fit. Elasticated waistband. Twin needle stitching.

Weight: 190 gsm

XS	S	М
8	10	12
26	28	30
L	XL	
14	16	
32	34	
	8 26 L 14	8 10 26 28 L XL 14 16

















SK426 SF

Ladies Fashion Leggings

88% polyester/12% elastane. Single jersey. Brushed back soft jacquard waistband. Waistband suitable for sublimation printing. Non-transparent. Tear out label.

Size:	XS	S	М
Ladies size:	8	10	12
Waist (to fit):	26	28	30
Size:	L	XL	
Ladies size:	14	16	
Waist (to fit):	32	34	











SS124 Fruit of the Loom **Lightweight Shorts**

80% cotton/20% polyester. Elasticated waistband with inner drawcord. Two side pockets. Cut out label.

Weight: 240 gsm

Size: Waist (to fit):	S 32	M 34	L 36
Size:	XL	XXL	
Waist (to fit):	38	40	













K922 Kustom Kit Slim Fit Sweat Shorts

65% polyester/35% cotton. 1x1 ribbed elasticated waistband with flatlock edge. Self colour flat drawcord with brushed metal eyelets. Two side jersey lined pockets. Right rear patch pocket. Twin needle hem. Tear out label.

Weight: 250 gsm

Size: Waist (to fit): 26/28 29/31 32/34 Size: ΧL XXL Waist (to fit): 35/36 37/38 39/40













JH080 AWDis **Campus Shorts**

70% ringspun cotton/30% polyester.*
Soft cotton faced fabric. Brushed back fleece.
Deep ribbed waistband with flat cream drawcord.
Two side pockets. Right rear patch pocket. Tear out label.

Weight: 330 gsm





SK69 SF

Ladies Retro Shorts

100% cotton single jersey. Elasticated waistband with contrast drawcord. Contrast binding - black/black has self colour. Tear out label.

Weight: 220 gsm



^{*}Heather grey 85% cotton/15% viscose.





























SK427 SF **Ladies Fashion Cycling Shorts**

88% polyester/12% elastane. Single jersey.
Brushed back soft jacquard waistband. Non-transparent. Tear out label.

Size:	XS	S	М
Ladies size:	8	10	12
Waist (to fit):	26	28	30
Size:	L	XL	
Ladies size:	14	16	
Waist (to fit):	32	34	









FR3 Front Row **Short Sleeve Rugby Shirt**

100% ringspun cotton.

Heavyweight. Traditional woven rugby collar with cotton webbing. Rubber buttons. Taped neck, shoulders and side vents. Locker patch. Twin needle sleeves and hem. For leisure use only.

Weight: 300 gsm

Size XXL Chest (to fit): 36/38 38/40 48 42 44/46



FR43 Front Row

Collection Super Soft Rugby Shirt

100% combed cotton brushed single jersey.
Heavily brushed for a luxurious feel. Two piece shirt style collar.
Single jersey self fashric top collar. Tonal canvas collar stand and under collar.

Flat tape detail inside neck. Two button concealed placket with contrast canvas inner placket and box stitch detail. Twin needle hexagonal locker patch. Contrast tape detail on left side seam. Contrast external flat taped side vents. Tonal canvas detail on inside of hem. Small hem loop label. Ribbed cuffs. Stepped hem. Printed back neck. For leisure use only.

Weight: 260 gsm

XXL Chest (to fit): 36/38 38/40 44/46 48 42





FRONT ROW & CO




FR1 Front Row **Original Rugby Shirt**

100% ringspun combed cotton single jersey. Heavyweight.

Traditional woven rugby collar with cotton webbing. Taped collar and rubber buttons.

Reinforced shoulder seams and side vents.

Locker patch. Elastane ribbed cuffs. Twin needle hem For leisure use only.


















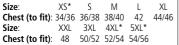




FR100 Front Row **Classic Rugby Shirt**

100% cotton single jersey. Traditional woven rugby collar with cotton webbing. Taped shoulders and side vents. Elastane ribbed cuffs. Twin needle hem. For leisure use only.

Weight: 270 gsm







FR2 Front Row **Quartered Rugby Shirt**

100% ringspun cotton single jersey. Heavyweight. Traditional woven rugby collar with cotton webbing. Taped collar and rubber buttons. Elastane ribbed cuffs. Taped shoulders and side vents. Twin needle hem. For leisure use only.

Weight: 300 gsm

FR2





FR101 Front Row **Ladies Classic Rugby Shirt**


100% cotton single jersey.
Semi-fitted style. Traditional rugby collar with cotton webbing.
Taped neck. Concealed three button placket. Elastane ribbed cuffs.
Taped side vents. Twin needle hem. For leisure use only.

Weight: 270 gsm

FR109

P635

black/black* black/white* white/white navy/white*













FR7 Front Row **Panelled Rugby Shirt**

100% ringspun cotton single jersey.

Heavyweight. Traditional white woven collar and inner placket. Herringbone taped neck and shoulders. Concealed two rubber button placket. Sewn-in contrast stripe around the body and sleeves. Elastane ribbed cuffs.

Contrast herringbone taped side vents. Twin needle hem. Tag free. For leisure use only.

Weight: 300 gsm

Size:	S	М	L	XL	XXL
Chest (to fit):	36/38	38/40	42	44/46	48





FR104 Front Row **Premium Superfit Rugby Shirt**

100% cotton single jersey. Heavyweight. Super soft peached finish. Slim fit.

Traditional woven rugby collar with cotton webbing.
Contrast trim in back neck. Zig-zag detail on underside of collar. Self colour plastic buttons with contrast stitching. Ribbed cuffs. Side vents with contrast tape detail. Twin needle hem. Tag free. For leisure use only.

Weight: 300 gsm





FR8 Front Row

Sewn Stripe Rugby Shirt

100% ringspun cotton single jersey.
Heavyweight. Sewn stripes. Traditional woven rugby collar with cotton webbing. Rubber buttons. Taped shoulders. Taped side vents. Elastane ribbed cuffs. Twin needle hem. For leisure use only.

Weight: 300 gsm

Size:	S	M	L	XL	XXL
Chest (to fit):	36/38	38/40	42	44/46	48







Pullover Drill Shirt 100% cotton drill.

FR050 Front Row

Garment washed. Concealed placket.
Back neck hanging loop. Self fabric side vent inserts.
Adjustable cuffs with button on cuff gauntlet. Shaped hem. Tag free.

Weight: 265 gsm





























BELLA+CANVAS























































































REGATTA C























































